W5230



PowerSpeech LOW VOLTAGE ADPCM VOICE SYNTHESIZER

GENERAL DESCRIPTION

The W5230 is a CMOS IC that is used solely for the purpose of demonstrating W523X series Low Voltage *PowerSpeech* products.

The W5230 employs the same JUMP-GO architecture as Winbond's other *PowerSpeech* products. Unlike standard products, however, the W5230 does not include built-in memory, because the chip is designed to serve only as a demonstration chip for the W523X series ICs. Hence the W5230 must be operated with an external memory device (e.g., an OTP memory). The W5230's LOAD and JUMP commands and four programmable registers provide powerful user-programmable functions that make this chip suitable for a wide range of speech IC applications.

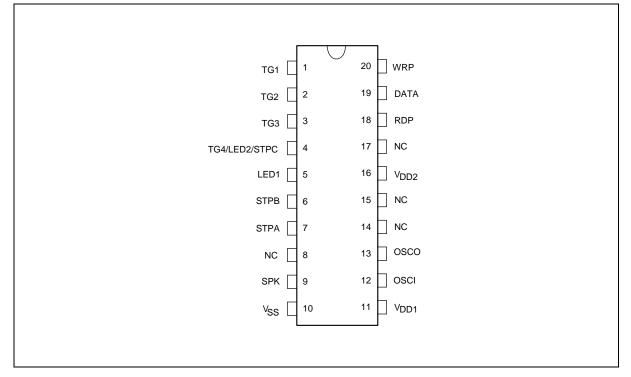
FEATURES

- Wide operating voltage range: 1.2 to 3.6 volts
- · Serves as demo chip for W523X series products (no built-in ROM)
- Programmable speech synthesizer
- 4-bit ADPCM synthesis method and 8-bit D/A converter
- RC oscillator with built-in capacitor; voice output frequency typically at 6 KHz
- Provides 4 trigger inputs
- Drives 2 flash LEDs for two batteries
- 3 STOP output signals
- Flexible functions programmable through the following:
 - LD (load), JP (jump) commands
 - Four registers: R0, EN, STOP, and MODE
 - Conditional instructions
 - Speech equation
 - Global repeat (GR) setting
- Programmable power-on initialization (POI), which can be interrupted by trigger inputs
- Interrupt or non-interrupt for rising or falling edge of each trigger pin (this feature determines retriggerable, non-retriggerable, overwrite, and non-overwrite features of each trigger pin)
- LED On/Off control can be set independently in each GO instruction of speech equation
- Independent control of LED 1 and LED 2
- Total of 256 voice group entries available for programming
- (Including eight hardware and 248 software group entry points)
- 20 to 40 mS debounce time
- Provides the following mask options:

Winbond Electronics Corp.

- LED flash frequency: 3 Hz/6 Hz/Off
- LED1 section-controlled: Yes/No
- LED2 section-controlled/STPC-controlled
- AUD output current: 1 mA with one battery, 3 mA with two batteries

PIN CONFIGURATION





PIN DESCRIPTION

NO.	NAME	I/O	FUNCTION	
1	TG1	Ι	Trigger Input 1	
2	TG2	Ι	Trigger Input 2	
3	TG3	Ι	Trigger Input 3	
4	TG4/LED2/STPC	I/O	Trigger Input 4 or LED 2 or Stop Signal C	
5	LED1	0	LED 1	
6	STPB	0	Stop Signal B	
7	STPA	0	Stop Signal A	
8	NC	-	Not Connected	
9	SPK	0	Current Output for Speaker	
10	Vss	-	Negative Power Supply	
11	VDD1	-	1.5 V or 3 V Positive Power Supply	
12	OSCI	Ι	Oscillator Input Connect Resistor	
13	OSCO	0	Oscillator Output Connect Resistor	
14	NC	-	Not Connected	
15	NC	-	Not Connected	
16	Vdd2	-	5 V Positive Power Supply	
17	NC	-	Not Connected	
18	RDP	0	Read Pulse Clock Output for Serial Interface	
19	DATA	I/O	Bidirectional Data Pin for Serial Interface for OTP	
20	WRP	0	Write Pulse Clock Output for Serial Interface	

ABSOLUTE MAXIMUM RATINGS

PARAMETER	SYMBOL	CONDITIONS	RATING	UNIT
Power Supply	VDD-VSS		-0.3 to +5.0	V
Input Voltage	Vin	All Inputs	Vss -0.3 to VDD +0.3	V
Storage Temp.	Tstg		-55 to +150	°C
Operating Temp.	Topr		0 to +70	°C

Note: Exposure to conditions beyond those listed under Absolute Maximum Ratings may adversely affect the life and reliability of the device.



ELECTRICAL CHARACTERISTICS

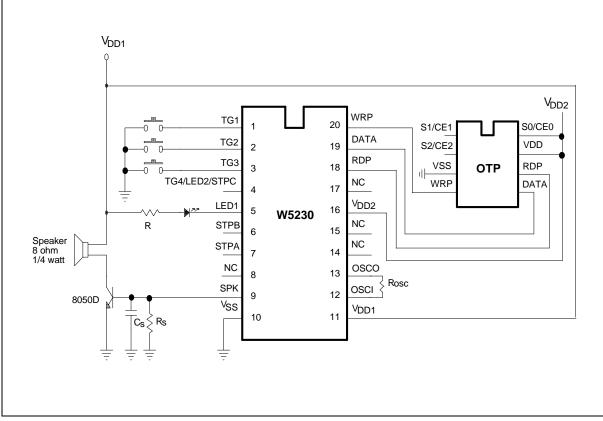
 $(T_A = 25^{\circ} C, V_{SS} = 0 V)$

PARAMETER		SYMBOL	CONDITIONS	LIMITS			UNIT
				MIN.	TYP.	MAX.	
Operating Voltage		Vdd	One or Two Batteries	1.2	2.4	3.6	V
Input Voltage		VIL	All Input Pins	Vss -0.3	-	0.3 Vdd	V
-		Vін		0.7 Vdd	-	Vdd	
Standby Current		IDD1	VDD = 3 V, No Playing	-	-	0.5	μΑ
		IDD2	VDD = 1.5 V, No Playing	-	-	0.3	
Operating Current		IOP1	VDD = 3 V, No Load	-	-	400	μΑ
-		IOP2	VDD = 1.5 V, No Load	-	-	250	
Input Current	for	lin1	VDD = 3 V, VIN = 0 V	-	-	2.5	μA
TG1–TG4		lin2	VDD = 1.5 V, VIN = 0 V	-	-	5	
SPK (D/A	Option1	IO1	Vdd = 1.5 V, RL = 200 Ω	-0.8	-1.0	-1.2	mA
Full Scale)	Option2	IO2	VDD = 3 V, RL = 200 Ω	-2.0	-3.0	-4.0	
	1	IOL1	VDD = 3 V, VIN = 0.4 V	1	-	-	
Output Current		IOL2	VDD = 1.5 V, VIN = 0.4 V	1	-	-	mA
of SPTC		Іон1	VDD = 3 V, VIN = 2.7 V	-0.5	-	-	
		Іон2	VDD = 1.5 V, VOUT = 1.2 V	-0.3	-	-	
	LED1	lo	VDD = 3 V, VOUT = 1 V	6	-	-	
Output		IOL1	Vdd = 3 V, Vout = 0.4 V	1	3	-	
Current	STPA	IOL2	VDD = 1.5 V, $VOUT = 0.4 V$	1	2	-	mA
	STPB	Іон1	Vdd = 3 V, Vout = 2.7 V	-1	-3	-	
		Іон2	Vdd = 1.5 V, Vout = 1.2 V	-0.3	-	-	
Oscillation Freq.		Fosc1	VDD = 3 V, Rosc = Typ.	320	384	460	KHz
		Fosc2	VDD = 1.5 V, Rosc = Typ.	320	384	460	
			F(1.5V) - F(1.2V) F(1.5V)	0	10	20	%
Osc. Freq. Deviation by Voltage Drop		$\frac{\Delta \text{Fosc}}{\text{Fosc}}$	F(1.8V) - F(1.5V) F(1.8V)	0	4	7.5	%
			F(3.0V) - F(2.4V) F(3.0V)	0	4	7.5	%
Input Debounce Time		Tdeb	Fosc = 384 KHz	20	30	40	mS

Note: Typ. Rosc = 110 K Ω for two batteries; 100 K Ω for one battery.



TYPICAL APPLICATION CIRCUIT



Notes:

1. In principle, the playing speed determined by Rosc should correspond to the sampling rate during the coding phase. The playing speed may be adjusted by varying Rosc, however.

2. Rs is an optional current-dividing resistor. If Rs is added, the resistance should be between 470 and 750.

3. R is used to limit the current the LED.

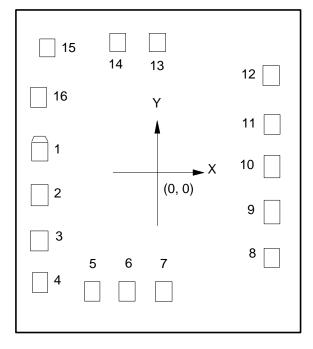
4. Cs is optional.

5. The DC current gain β of transistor 8050 ranges from 120 to 200.

- 6. All unused trigger pins can be left open because of their internal pull-high resistance.
- 7. No warranty for production.



BONDING PAD DIAGRAM



NO.	PAD NAME
1	TG1
2	TG2
3	TG3
4	TG4/LED2/STPC
5	LED1
6	STPB
7	STPA
8	SPK
9	Vss
10	Vdd1
11	OSCI
12	OSCO
13	Vdd2
14	RDP
15	DATA
16	WRP

Note: Substrate is tied to Vss.



Headquarters

No. 4, Creation Rd. III, Science-Based Industrial Park, Hsinchu, Taiwan TEL: 886-3-5770066 FAX: 886-3-5792697 http://www.winbond.com.tw/ Voice & Fax-on-demand: 886-2-7197006

Winbond Electronics (H.K.) Ltd. Rm. 803, World Trade Square, Tower II, 123 Hoi Bun Rd., Kwun Tong, Kowloon, Hong Kong TEL: 852-27516023 FAX: 852-27552064 Winbond Electronics North America Corp. Winbond Memory Lab. Winbond Microelectronics Corp. Winbond Systems Lab. 2730 Orchard Parkway, San Jose, CA 95134, U.S.A. TEL: 1-408-9436666 FAX: 1-408-9436668

 Taipei Office

 11F, No. 115, Sec. 3, Min-Sheng East Rd.,

 Taipei, Taiwan

 TEL: 886-2-7190505

 FAX: 886-2-7197502

Note: All data and specifications are subject to change without notice.